


The best Push/Pull for the job.

cascade.

There's no better Push/Pull for the job.



Platens are hung like conventional forks so spacing can be adjusted in seconds (carriage mount models).

Cascade's Quick-Mount system provides fast, easy sideshift installation with no modification or welding to the truck carriage and no false carriage. Unique gripper jaw design that extends over tips of platens & 4° tilting faceplate makes it easy to engage slipsheet.

There's none better for the price.

Whatever the application, we can handle it.

35E & 45E CARRIAGE MOUNT PUSH/PULLS

All E-Series carriage mount push/pulls are equipped with Cascade's SIDESHIFTING feature (see A.) for unbeatable maneuverability and with Q.D. hooks for convenience. The 35E model is rated for maximum load capacity of 3,500 and 45E for 4,500 lbs. Other differences include:

The 35E/45E is designed for short wheel-based, counter-balanced trucks in the 2,500 to 4,500 lbs. capacity range. The small truck 35E combination provides maximum net load handling capacity, short overall length and excellent maneuverability. It is ideal for truck trailer and rail car work, as well as for general slipsheet warehousing applications.

The 45E is well suited for double load stacking applications, as well as for rail car loading and unloading.

BASE UNITS

- A. Sideshifting standard on all carriage mount push/pulls.
- B. Hydraulically adjustable platens.
 - For applications requiring extensive pallet
 - Allows driver to adjust the platen spread from his seat.

C. Sideshifting platens.


- · Works like basic sideshift except the frame doesn't move.
- For narrow or restricted applications.
- 200 mm sideshift capacity.

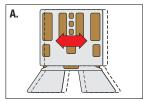
D. Load Push

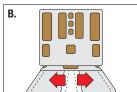
- Does not have gripper mechanism to pull slipsheet.
- For loads that are scooped onto the platens.

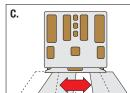
E. Sheet Sav.®

• Allows the driver to retain the slipsheet when the load is pushed off.










35E/45E QFMTM (QUICK FORK MOUNT) PUSH/PULLS

Our QFM models allow a standard fork truck to be converted into slipsheet truck in a matter of minutes-without removing the forks. QFM push/pulls are ideal for companies that handle slipsheets on a part time basis and use a single truck for both pallet and slipsheet handling.



1. Position forks under platens.



2. Connect quick change hydraulic couplers. 4. QFM Push/Pull is now ready for 3. Engage lower hooks.



slipsheet loads.



